





MORE THAN JUST A GREAT BOAT

- 2019 Michigan Manufacturer of the Year!
- The only pontoon manufacturer to take multiple endurance trips across some of the most challenging waterways in the world!
- The FIRST ever pontoon boat to pace an offshore powerboat race. 2785 Excalibur ELW powered by Twin Mercury 450's - Official Pace Boat of Roar Offshore Powerboat Races, October 2019!
- The first winner of the NMMA Innovation award for an aluminum pontoon boat!
- A perennial winner of the NMMA CSI Award!
- One of the few privately owned pontoon boat manufacturers that knows and respects our customers and dealers!
- One of the largest vertically integrated boat manufacturing facilities in the world!









LIFETIME LIMITED* TRANSFERABLE STRUCTURAL WARRANTY

For noncommercial use, single engine equipped boats (10 year limited nontransferable structural warranty for non-commercial use, TWIN ENGINE EQUIPPED BOATS)

LIFETIME WARRANTY INCLUDES: Pontoons, crossbeams, seat frames, motor mounts, wood decking, and rail structure

10 Year Limited* Transferable bow to stern warranty on all other components on your boat

* Warranty applies to 2020 model boats. See dealer for full warranty information including limitations and exclusions.

OUR EXCLUSIVE ADVENTURES!

TAHOE is the only manufacturer who truly puts their products to the ultimate test! The Atlantic Ocean, the Pacific Ocean the Gulf of Mexico, the Caribbean Sea, Lake Superior, Lake Michigan, the Mississippi... need we say more?

TAKE A LOOK!



HERE IS WHY YOU SHOULD CHOOSE TAHOE VS COMPETITORS! OUR EXCLUSIVE ADVENTURES!



BALTIMORE TO KEY WEST





OUR EXCLUSIVE ADVENTURES!

KEY WEST TO THE DRY TORTUGAS





• LOS ANGELES TO CATALINA ISLAND TO SAN DIEGO








OUR EXCLUSIVE ADVENTURES!

RETRACING THE FINAL VOYAGE OF THE EDMUND FITZGERALD ON LAKE SUPERIOR





TAMPA TO CUBA!




Vertically integrated - 90% of Boat is made in House!

- FULL ALUMINUM FABRICATION FACTORY ALL PONTOONS, WALLS, & MOTOR PODS MADE IN HOUSE
- FULL FURNITURE FACTORY! ALL FURNISHINGS AND SEAT BASES MADE IN HOUSE
- FULL CANVAS SHOP! ALL TOPS, MOORING COVERS MADE IN HOUSE
- HANDCRAFTED BY AMERICAN WORKERS!

Flow Through Ventilated LIFETIME WARRANTED Aluminum Seat Frames

OUR MADE IN HOUSE SEAT FRAMES PREVENT MOLD, MIDEW AND FUNGUS! CONVECTION PULLS OUTSIDE AIR INTO COMPARTMENTS SO TEMPERATURES ARE KEPT LOW, AND THE COMPARTMENT STAYS DRY!

Air Flow OPTIONAL Vent sold by seat maker of rotocast seats "Enjoy a day on the water without hidden mold buildup in your boat seats. Keep your boat seats well ventilated and mildew free with the Plastic Louvered Vent from ***** "







Competitor SEAT BOTTOMS CAN HOLD WATER AND ARE NOT VENTILATED!





Maximum storage



30% MORE STORAGE THAN COMPETITORS SMALL ANGLED, UNVENTILATED SEAT COMPARTMENTS!









VS COMPETITORS EASY TO SCUFF RAW PLASTIC OR EASY TO TEAR VINYL COVERED!





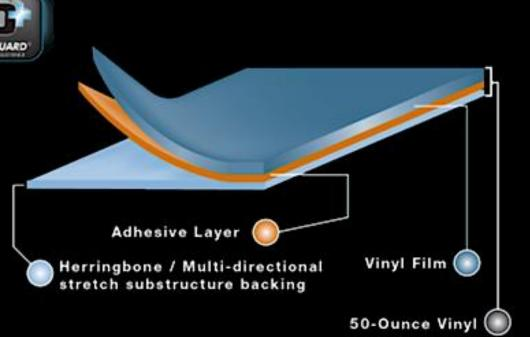


MATRIX 50 50 OZ SEAT VINYL



Avalon's exclusive Matrix 50 heavy-duty 50 gauge marine seat covering with a 24 percent substructure is tested strongest against tears and punctures.


- New Herringbone multi-directional stretch backing promotes quicker recovery
- Greater stitch strength
- Permaguard stain protection



VS COMPETITORS WITH THICKNESSES AS LOW AS 31 oz !




SUSPENSION SEATING



WONT BOTTOM OUT ON SUPPORT SURFACE – SOFTENS AFFECTS OF WAVES

SIDE IMPACT PROTECTION KEEL



May be optional on some models

EXCLUSIVE! PROTECTS AGAINST SIDE IMPACT DAMAGE, STRENGTHENS PONTOON, AND REDUCES SPLASH!

NOT OFFERED BY COMPETITORS



EXTERNAL WALL PANELS



- EXCLUSIVE! BEATIFUL, MODERN, AUTOMOTIVE STYLE, EASY TO CLEAN DESIGN
- PANELS ARE TWICE THE THICKNESS VS COMPETITION
- COMPETITOR EXTERNAL RAILS COLLECT DIRT, MOSS & CLEANING IS DIFFICULT





EXTERNAL WALL PANELS

COMPETITORS ARE STILL MAKING THEM SIMILAR TO 40 YEARS AGO!





REFLECTIVE WALL STRIPE



EXCLUSIVE! NOT OFFERED BY COMPETITORS BE SEEN AT NIGHT WHEN LIGHT HITS THE REFLECTIVE STRIPE!



DOCKLIGHTS BUILT INTO WALL





COMPETITOR BOW OR RUB RAIL MOUNT LIGHTS ARE A DAMAGE AND TRIP HAZARD












CORNER PROTECTION ALL 4 CORNERS





OUR CORNERS PROTECT AGAINST EXPENSIVE DAMAGE TO RAIL & DECK





NOSE CONES COVERED BY DECK



COVERED NOSE CONES PREVENT DAMAGE AND ARE SAFER!





Integrated nose cone splash fin with double wrapped .200 leading edge


SPLASH FINS THAT ARE INTEGRATED INTO THE BODY OF THE NOSE CONE ARE MUCH STRONGER, LESS PRONE TO DAMAGE, AND ARE SAFER THAN SIDE WELDED SPLASH FINS!





DOUBLE FULL RISERS





TWO FULL LENGTH EXTRUDED RISERS CONNECT THE PONTOONES TO THE FRAME VS COMPETITORS WHO USE

SMALL SPACED RISERS AND THEN COVER THE GAPS WITH A

THIN ALUMINUM SKIRT!

1





CROSSBEAMS FULL WIDTH & FULL LENGTH



SOME COMPETITORS USE 8' WIDE CROSSBEAMS ON AN 8 1/2' WIDE BOAT!








Stainless solid lock Bimini top connection



STAINLESS STEEL EASY SLIDE LOCK CONNECTORS VS PLASTIC THAT CAN CRACK OR ALUMINUM PUSH PINS THAT GET STUCK INSIDE THE FRAME








WAVEGLIDER HIGH PERFORMANCE LIFTING FINS

OUR HIGH PERFORMANCE SYSTEMS USE THE ONLY LIFTING FINS TO BE HYDRONAMICALLY ENGINEERED WITH A CUPPED CHANNEL THAT LIFTS HIGHER AND RIDES SMOOTHER - THIS IS WHY WE CAN MAKE THE BIG WATER ADVENTURE TRIPS!



COMPETITORS JUST USE PLAIN OLD ANGLE ALUMINUM THAT IS AN INEFFICIENT WAY TO LIFT!






Waveglider High Performance



- Three full length pontoons all same diameter
- Motor Pod built in to center pontoon
- 6 HPP Lifting fins, 2 per pontoon
- Hat Channel crossbeams
- Maximum Speed
- Better turning
- Extreme bow lift to glide over rough water
- Better weight handling when heavy load on the bow
- Aluminum Waveshield under deck surface to reduce drag
- Ski Tow Bar
- Seastar hydraulic steering
- 58 gallon built in fuel system

Sport Performance Pontoon


The Sport Performance Full Center Pontoon option with integrated motor pod is recommended for customers desiring an economical 150 HP -200 HP equipped boat



- Three same Diameter pontoons
- Motor Pod built in to center pontoon
- 4 internal HPP fins
- Hat Channel crossbeams
- More Speed
- Improved Bow lift for wave handling
- Better weight handling when heavy load on the bow
- Aluminum Waveshield under deck surface to reduce drag
- • 38 gallon transom fuel system
- Up to 200 HP

\mathcal{D}

EXPRESS PONTOON



- 2 full, & One 3/4 length, center pontoon all same diameter.
- 2 HPP lifting fins, center pontoon
- Hat Channel crossbeams
- More Speed
- Improved turning
- Improved Bow lift for wave handling
- Better weight handling when heavy load on the bow
- Aluminum Waveshield –under deck surface to reduce drag
- Baystar hydraulic steering
- Up to 115 HP



THERE IS EVEN MORE SO CONTACT YOUR LOCAL DEALER AND

JOIN THE TAHOE TEAM!

